

PERIYAR ARTS COLLEGE, CUDDALORE INTERNAL QUALITY ASSURANCE CELL



ANALYSIS OF STUDENTS' FEEDBACK ON CURRICULUM -2022-2023

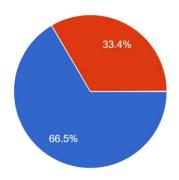
QUESTIONNAIRE

Directions: For each item please indicate your level of satisfaction with the following statement by choosing a score between 0 and 4.(4 – strongly agree, 3 - agree, 2 – not sure, 1 – disagree, 0 – strongly disagree)

De	scription	4	3	2	1	0
1.	Syllabus is suitable to the course.					
2.	Syllabus is need based.					
3.	Syllabus has good balance between theory and application.					
4.	Curriculum gives scope for Employability.					
5.	Aims and objectives of the syllabus are well defined and clear to students.					
6.	Curriculum includes skill based content.					
7.	Electives offered in the curriculum are relevant to the course.					
8.	The allocation of the credits to the course is appropriate.					
9.	Syllabus inculcates ethical values and concern for the society.					
10	The depth of the course content is adequate.					
11	The course improves the problem solving skills of the student.					
12	I am satisfied with the curriculum.					

Any other Suggestions for the improvement of the teaching, learning and evaluation:

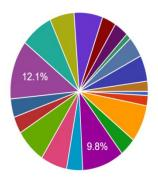
Gender 1,428 responses





Gender	Percentage
Male	66.5
Female	33.5
Trans	0.0
Gender	
Total	100

Department 1,428 responses

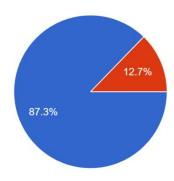




Department	Percentage
Botany	0.8
Busi Adm	2.1
Chemistry	7.6
Ind-	3.8
Chemistry	
Commerce	9.8
Comp App	3.8
Comp Sci	6.2
Economics	7.1
English	3.4
History	3.8
Maths	12.1
Micro Bio	7.5
Physics	5.7
Political	6.7
Science	
Psychology	0.0
Public Adm	3.3
Social Work	3.3
Statistics	1.2
Tamil	4.3
Vis Com	5.3
Zoology	2.2
Total	100

Shift

1,428 responses

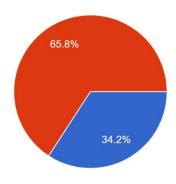


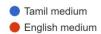
Shift-I
Shift-II

Shift	Percentage
Shift I	87.3
Shift II	12.7
Total	100

Medium

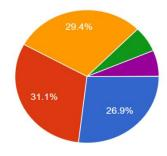
1,428 responses





Medium	Percentage
Tamil Medium	34.2
English	65.8
Medium	
Total	100

Class studying

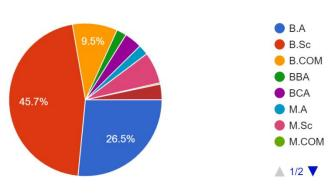




Class	Percentage
I UG	26.9
II UG	31.1
III UG	29.4
I PG	6.2
II PG	6.4
M. Phil	0.0
Ph.D	0.0
Total	100

Degree Studying

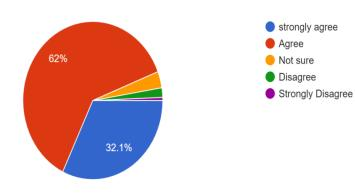
1,428 responses



Degree	Percentage
B.A	26.5
B.Sc	45.7
B.Com	9.5
BBA	2.1
BCA	3.7
M.A	2.2
M.Sc	6.7
M.Com	0.3
M.S.W	3.3
M.Phil	0.0
Ph.D	0.0
Total	100

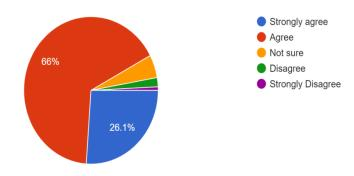
1. Syllabus is suitable to the course.

1,428 responses



Description	Percentage
Strongly Agree	32.1
Agree	62.0
Not Sure	3.4
Disagree	2.0
Strongly	0.5
Disagree	
Total	100

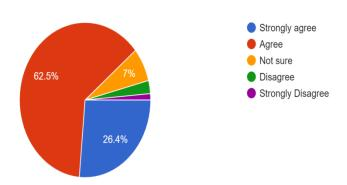
2. Syllabus is need based.



Description	Percentage
Strongly Agree	26.1
Agree	66.0
Not Sure	5.0
Disagree	2.0
Strongly	0.9
Disagree	
Total	100

3. Syllabus has good balance between theory and application.

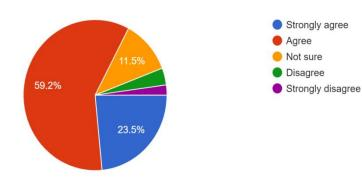
1,428 responses



Description	Percentage
Strongly Agree	26.4
Agree	62.5
Not Sure	7.0
Disagree	2.7
Strongly	1.4
Disagree	
Total	100

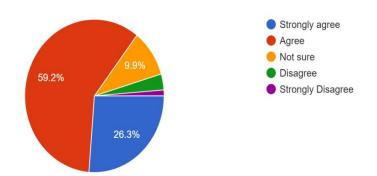
4. Curriculum gives scope for Employability.

1,428 responses



Description	Percentage
Strongly Agree	23.5
Agree	59.2
Not Sure	11.5
Disagree	3.6
Strongly	2.2
Disagree	
Total	100

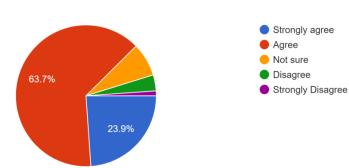
5. Aims and objectives of the syllabus are well defined and clear to students.



Description	Percentage
Strongly	26.3
Agree	
Agree	59.2
Not Sure	9.9
Disagree	3.3
Strongly	1.3
Disagree	
Total	100

6. Curriculum includes skill based content.

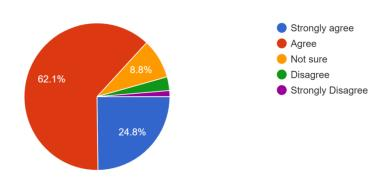
1,428 responses



Description	Percentage
Strongly	23.9
Agree	
Agree	63.7
Not Sure	7.6
Disagree	3.6
Strongly	1.2
Disagree	
Total	100

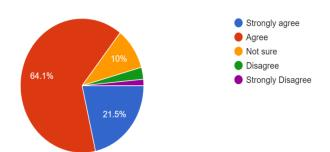
7. Electives offered in the curriculum are relevant to the course.

1,428 responses



Percentage
24.8
62.1
8.8
3.0
1.3
100

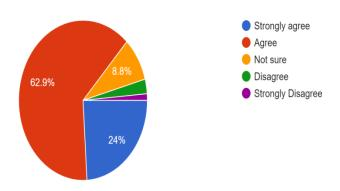
8. The allocation of the credits to the course is appropriate.



Description	Percentage
Strongly Agree	21.5
Agree	64.1
Not Sure	10.0
Disagree	2.9
Strongly	1.5
Disagree	
Total	100

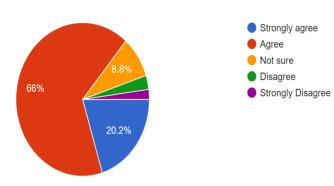
9. Syllabus inculcates ethical values and concern for the society.

1,428 responses



Description	Percentage
Strongly Agree	24.0
Agree	62.9
Not Sure	8.8
Disagree	2.9
Strongly	1.4
Disagree	
Total	100

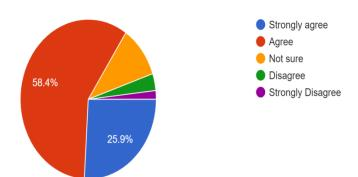
10. The depth of the course content is adequate.



Description	Percentage
Strongly Agree	20.2
Agree	66.0
Not Sure	8.8
Disagree	2.9
Strongly	2.1
Disagree	
Total	100

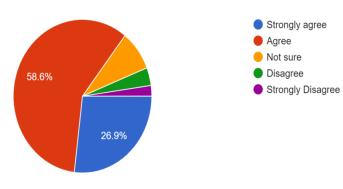
11. The course improves the problem solving skills of the student.

1,428 responses



Description	Percentage
Strongly Agree	25.9
Agree	58.4
Not Sure	10.5
Disagree	3.4
Strongly	1.8
Disagree	
Total	100

12. I am satisfied with the curriculum.



Description	Percentage
Strongly Agree	26.9
Agree	58.6
Not Sure	8.5
Disagree	3.8
Strongly	2.2
Disagree	
Total	100